

# Neo-Dyn<sup>®</sup> Series 232P Pressure Switch/Internal Adjustment

Compact, adjustable pressure switch for high pressure hydraulic process applications. Efficient Nega-Rate® Belleville disc spring for set point stability and vibration resistance. Stainless steel wetted materials and hermetically sealed, explosionproof electricals make this switch ideally suited for hazardous and corrosive media or environments.

Operating Pressure Data									
Adjustable Range	Adjustable Set Point Range		Deadband	Maximum Recommended	Proof				
Number	Increasing	Decreasing	(approximate)	System Pressure	Pressure				
1	50 to 275	25 to 250	25	5000	7500				
2	200 to 1000	75 to 875	125	6500	7500				
3	1000 to 3100	700 to 2800	300	6500	7500				
4	2800 to 6000	2300 to 5500	500	10000	13500				
5	5500 to 8500	4900 to 7900	600	10000	13500				
6	7000 to 10000	6000 to 9000	1000	12500	15000				

All values given in psig.

### Standard Specifications

#### **Electrical Connection**

1/2 NPT male conduit connection with PVC insulated 18 AWG. 18" long leads

#### **Pressure Connection**

1/4 NPT Female

#### Temperature Range\*

Ambient: -40°F to +180°F

 $(-40^{\circ}C \text{ to } +82^{\circ}C)$ -40°F to +250°F

Media:  $(-40^{\circ}C \text{ to } + 121^{\circ}C)$ 

\* Temperature limits change with O-Ring selection. See Electrical Assembly specification sheet for Temperature Class Ratings

#### Adjustment

Internal, slotted adjustment nut with range scale

#### **Shipping Weight**

Approximately 20 ounces



Order Miscellaneous Option "D"



### Ordering Sequence — Select desired option for each category

#### **OPTIONS**

#### Wetted Material

316 stainless steel port and piston, Buna-N O-Ring

#### Adjustable Range

1	25 psig dec.	to 275 psig inc.	(1.7 bar dec.	to	19.0 bar inc.)
2	75 psig dec.	to 1000 psig inc.	(5.2 bar dec.	to	69.0 bar inc.)
3	700 psig dec.	to 3100 psig inc.	(48.3 bar dec.	to	213.7 bar inc.)
4	2300 psig dec.	to 6000 psig inc.	(158.6 bar dec.	to	413.7 bar inc.)
5	4900 psig dec.	to 8500 psig inc.	(337.9 bar dec.	to	586.1 bar inc.)
6	6000 psig dec.	to 10000 psig inc.	(413.7 bar dec.	to	689.5 bar inc.)

#### **Electrical Form**

- 11 amp, 1/4 hp at 125 or 250 VAC; 5 amp resistive, 3 amp inductive at 28 VDC; 5 amp resistive at 125 VDC
- 11 amp, 1/4 hp at 125 or 250 VAC; 5 amp resistive, 3 amp inductive at 28 VDC; .5 amp resistive at 125 VDC

#### Enclosure

Explosion proof, hermetically-sealed electrical assembly, EX d IIC. Part Number 057-0770 & 057-0772 (Form C) and 057-0771 & 057-0773 (Form CC). Agency listings include **Underwriters Laboratories, Inc., CSA International, Factory Mutual**, and **Inmetro**. Division 1 and 2, Class I, Groups A, B, C, and D; Class II, Groups E, F, and G. NEMA 4X, 7, and 9; IP66. Leads are factory sealed and Pressure Switches are Dual Seal Certified.

#### Miscellaneous

- Epoxy paint exterior extra protection for severe environments Viton O-Ring


- SIL approval and marking, per IEC61508 (includes FMEA report)
- 7/16" 20 SAE Female Port 1/2 NPT Female Port
- 316 stainless steel body
- 3/4 NPT conduit box with terminal strip (Groups C & D only, not available with N option) Annealed stainless steel port screws for H<sub>2</sub>S environments Consult factory
- for reduced system and proof pressure ratings
- Gold electrical contacts for extremely low current applications
- ATEX and IECEx with CE Mark
- 72" Electrical free leads

### Special (Consult representative or factory)

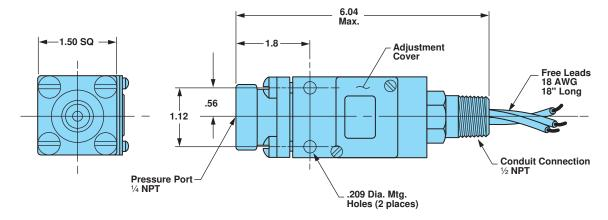
Non-catalog adjustable range and/or set point, deadband and proof pressure

### Ordering Procedure

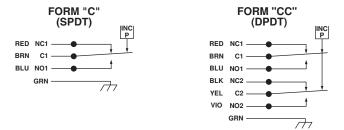
- When factory presetting is desired, stipulate set point, increasing or decreasing
- Insert available option number or letter designation as required



# **Envelope Dimensions**



# Electrical Form



# Basic Principles of Design

